2010 Census Brief

The Native Hawaiian and Other Pacific Islander Population: 2010

Access the Audio:

Toll free number: 1-888-603-9748

Participant passcode: NHOPI

Webinar Presented on May 8, 2012



Speakers

- Vicki Glasier, Public Affairs and Media Events Branch
- Nicholas A. Jones, Chief, Racial Statistics Branch
- Lindsay Hixson, Ph.D., Statistician, Racial Statistics Branch



Topics Presented

- Race concepts and definition of "Native Hawaiian or Other Pacific Islander"
- Population size and growth
- Multiple-race reporting
- Geographic distribution
- Detailed Native Hawaiian and Other Pacific Islander group information



2010 Census Race Question

6.	What is this person's race? Mark ✗ one or more boxes. White Black, African Am., or Negro American Indian or Alaska Native — Print name of enrolled or principal tribe.						
	 Asian Indian Chinese Filipino Other Asian — Print race, for example, Hmong, Laotian, Thai, Pakistani, Cambodian, and so on. Native Hawaiian Guamanian or Chamorro Samoan Other Pacific Islander — Print race, for example, Fijian, Tongan, and so on. Asian Indian Japanese Guamanian or Chamorro Other Pacific Islander — Print race, for example, Fijian, Tongan, and so on. 						
	☐ Some other race — Print race. ▼						



Definition of "Native Hawaiian or Other Pacific Islander" (NHPI) Used in the 2010 Census

According to the U.S. Office of Management and Budget, "Native Hawaiian or Other Pacific Islander" refers to a person having origins in any of the original peoples of Hawaii, Guam, Samoa, or other Pacific Islands.



2010 Census Race Question

 What is this person's race? Mark ✗ one or more boxes. White Black, African Am., or Negro American Indian or Alaska Native — Print name of enrolled or principal tribe. ✓ 					
Asian Indian Chinese Korean Filipino Vietnamese Other Asian — Print race, for example, Hmong, Laotian, Thai, Pakistani, Cambodian, and so on. Native Hawaiian Guamanian or Chamorro Samoan Other Pacific Islander — Print race, for example, Fijian, Tongan, and so on. and so on. and so on. □					
☐ Some other race — Print race. ✓					



Definition of "Native Hawaiian or Other Pacific Islander" (NHPI) Used in the 2010 Census

- Includes people who marked the "Native Hawaiian,"
 "Guamanian or Chamorro," or "Samoan" checkbox
- Also includes respondents who reported entries such as
 - Pacific Islander
 - Polynesian (e.g., Tahitian, Tongan, Tokelauan)
 - Micronesian (e.g., Marshallese, Palauan, Chuukese)
 - Melanesian (e.g., Fijian, Guinean, Solomon Islander)



Race Concepts

- Race alone population –
 people who reported a single race group (e.g., NHPI alone)
- Race in combination population people who reported more than one race group (e.g., NHPI and White; NHPI and Asian)
- Race alone-or-in-combination population
 all people who reported a particular race group, either alone, or in combination with one or more other race groups



POPULATION SIZE AND GROWTH



Native Hawaiian and Other Pacific Islander Population: 2000 and 2010

	<u>2000</u>	<u>2010</u>
NHPI alone or in combination	874,414	1,225,195
NHPI alone	398,835	540,013
NHPI in combination	475,579	685,182



Note: NHPI refers to Native Hawaiian and Other Pacific Islander.

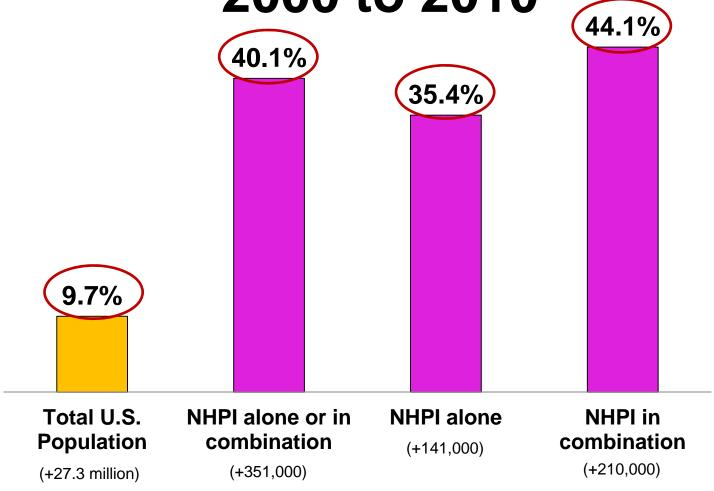
NHPI Population: 2000 and 2010

	<u>2000</u>	<u>2010</u>	<u>Increase</u>
NHPI alone or in combination	874,414	1,225,195	350,781
NHPI alone	398,835	540,013	141,178
NHPI in combination	475,579	685,182	209,603



Note: NHPI refers to Native Hawaiian and Other Pacific Islander.

Growth of the NHPI Population: 2000 to 2010



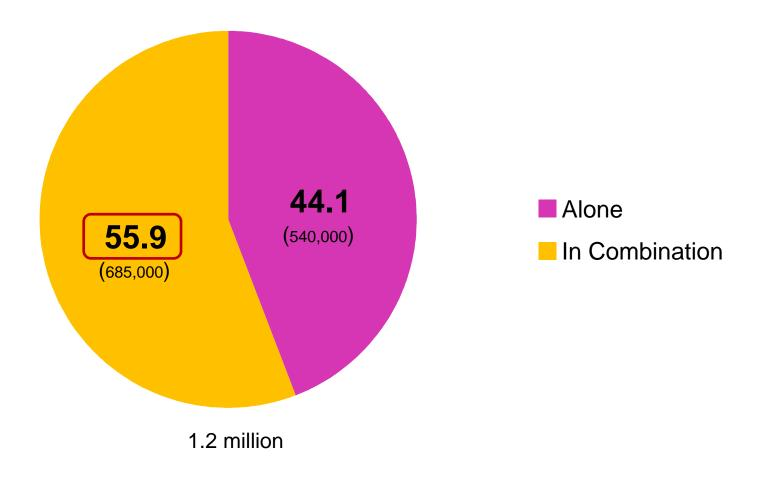


Note: NHPI refers to Native Hawaiian and Other Pacific Islander.

MULTIPLE-RACE REPORTING OF THE NATIVE HAWAIIAN AND OTHER PACIFIC ISLANDER POPULATION



Percentage Distribution of NHPI Alone or in Combination: 2010

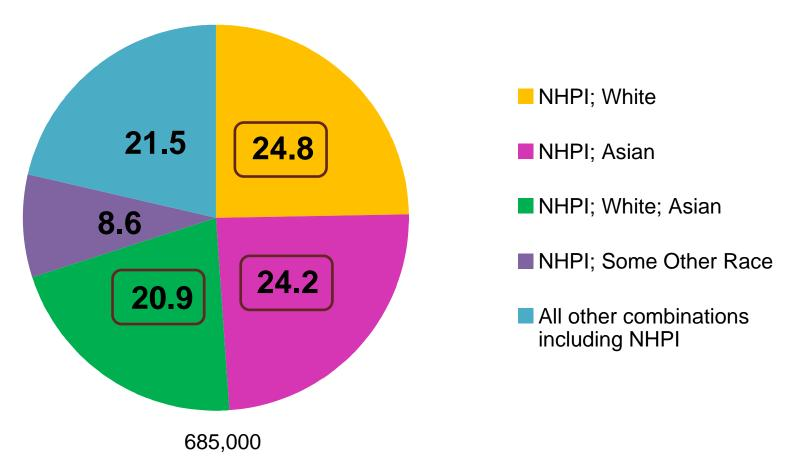




Note: NHPI refers to Native Hawaiian and Other Pacific Islander.

Source: 2010 Census

Percentage Distribution of Multiple-Race NHPI Population: 2010





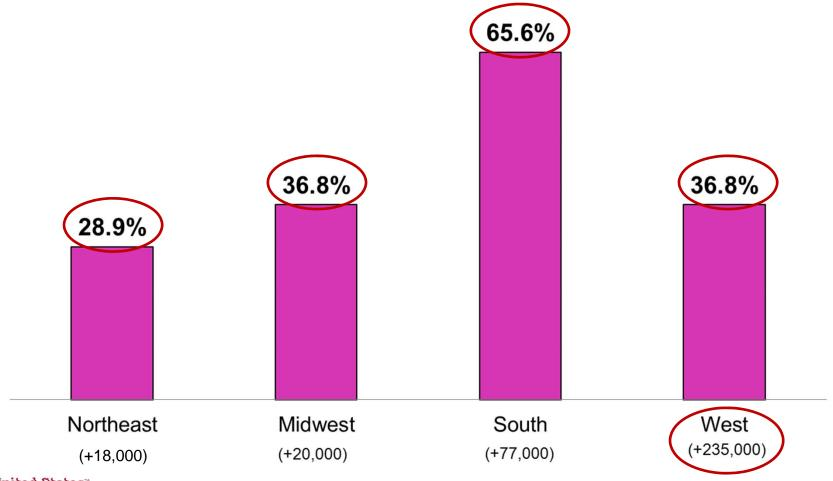
Note: NHPI refers to Native Hawaiian and Other Pacific Islander.

Source: 2010 Census

GEOGRAPHIC DISTRIBUTION OF THE NATIVE HAWAIIAN AND OTHER PACIFIC ISLANDER POPULATION



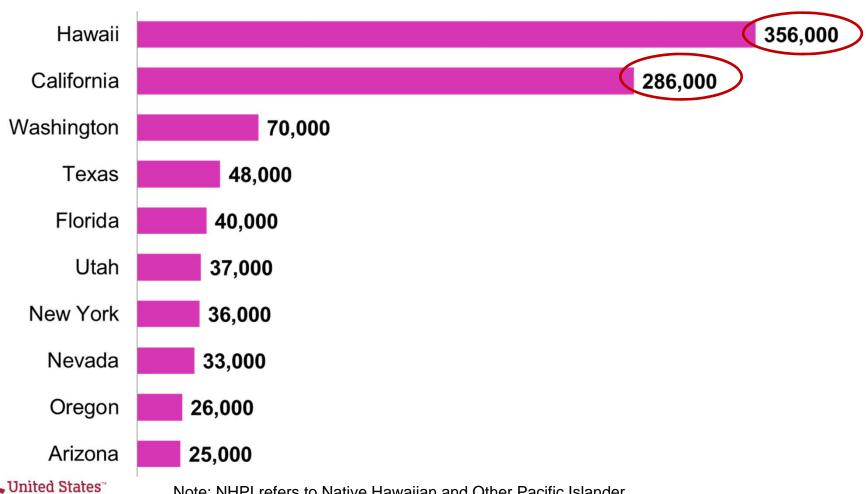
Growth of NHPI Alone or in Combination by Region: 2000 to 2010





Note: NHPI refers to Native Hawaiian and Other Pacific Islander.

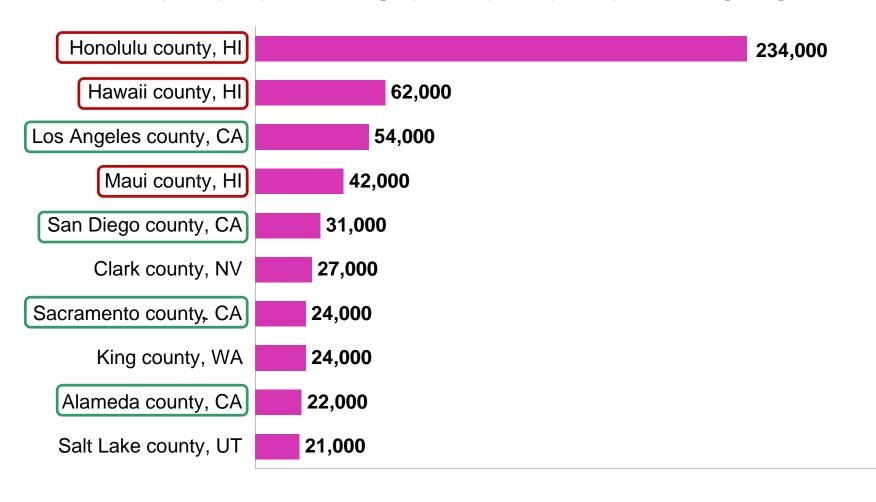
States with Largest Number of NHPI Alone or in Combination: 2010



Note: NHPI refers to Native Hawaiian and Other Pacific Islander.

Source: 2010 Census

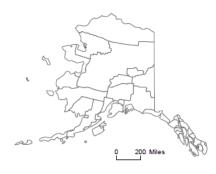
Counties with Largest Number of NHPI Alone or in Combination: 2010

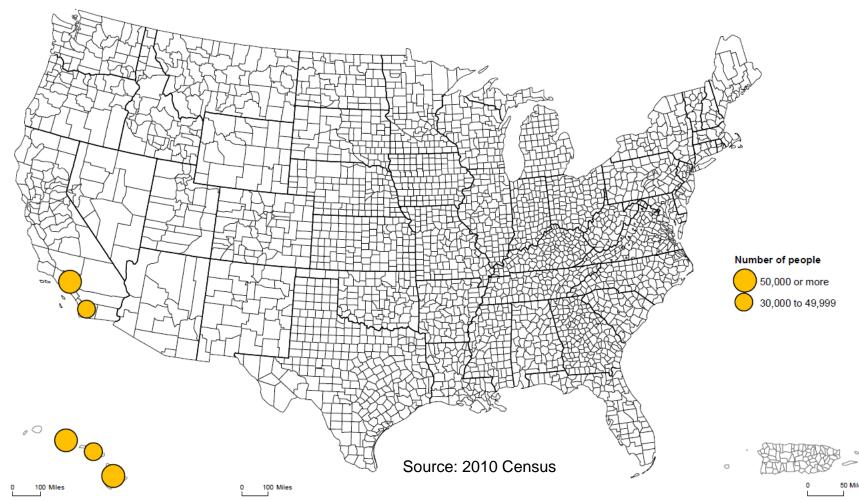




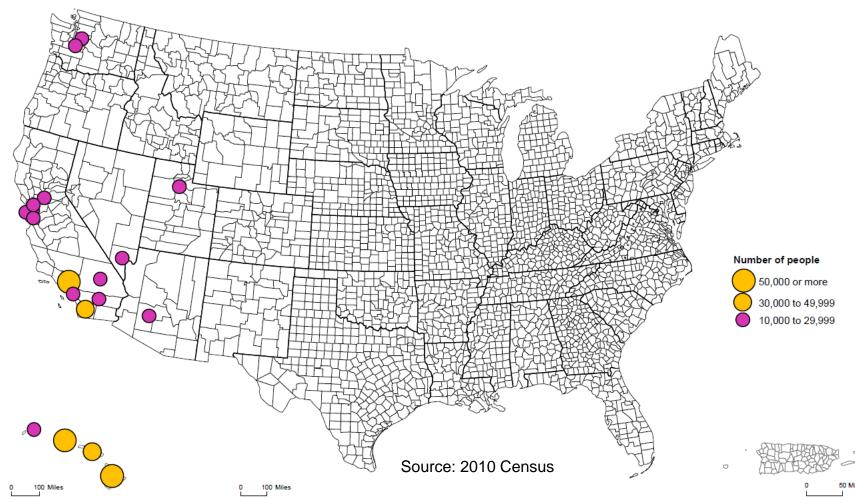
Note: NHPI refers to Native Hawaiian and Other Pacific Islander.

Source: 2010 Census

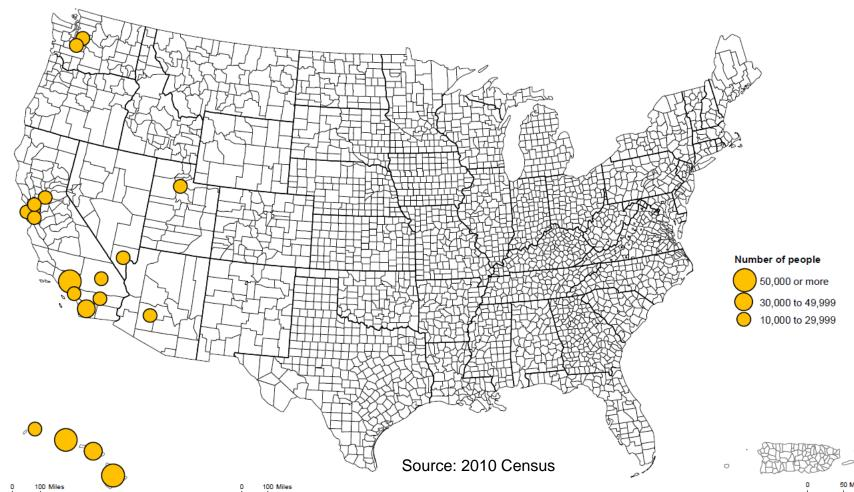




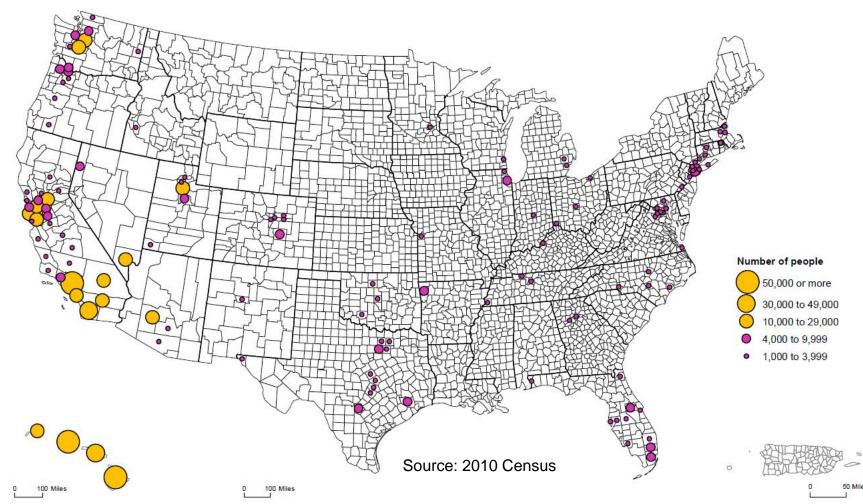




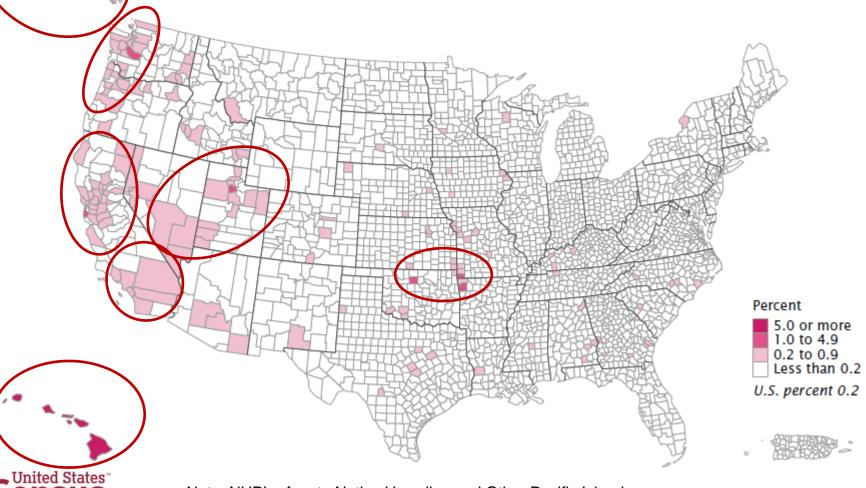








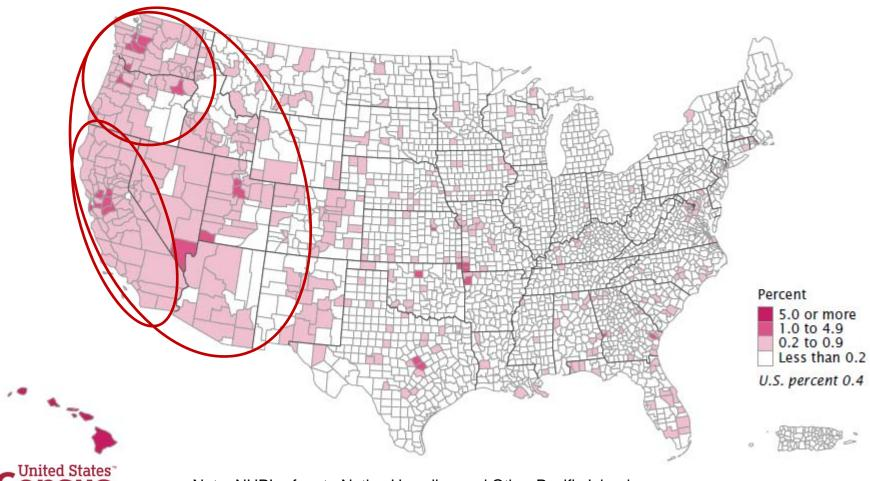
NHPI Alone as a Percentage of County Population: 2010



Note: NHPI refers to Native Hawaiian and Other Pacific Islander.

Sources: 2010 Census

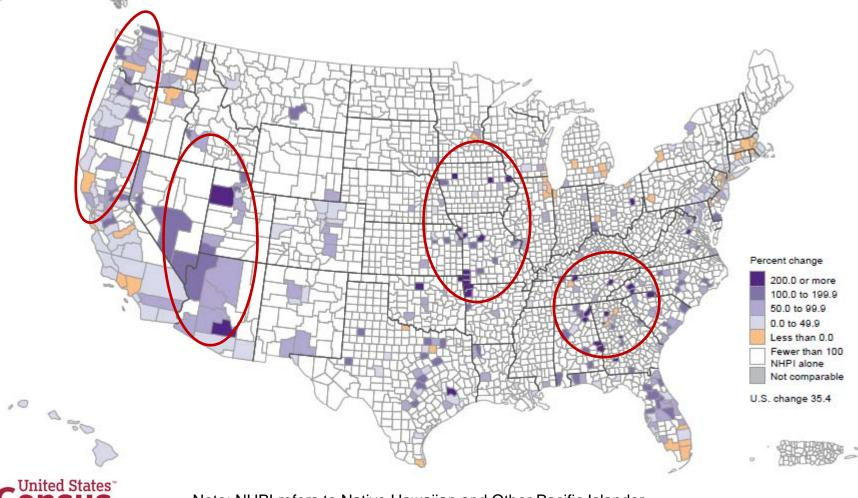
NHPI Alone or in Combination as a Percentage of County Population: 2010



Note: NHPI refers to Native Hawaiian and Other Pacific Islander.

Sources: 2010 Census

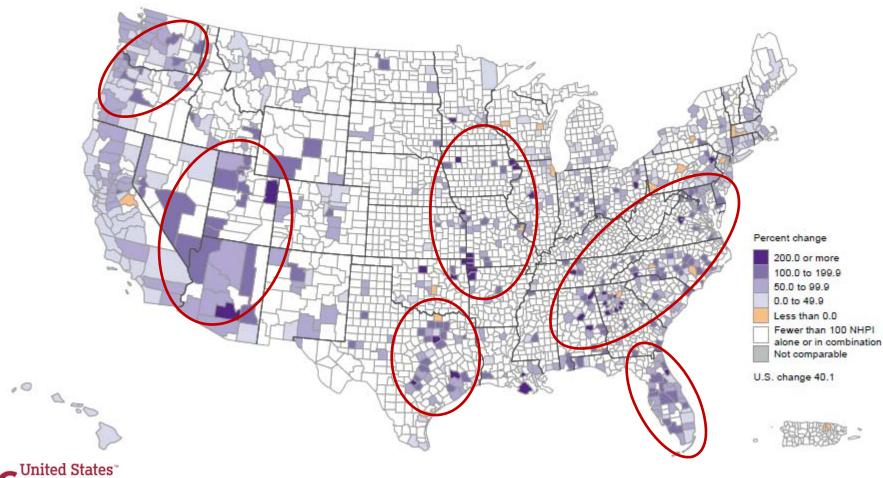




Note: NHPI refers to Native Hawaiian and Other Pacific Islander.



Percent Change in NHPI Alone or in Combination: 2000 to 2010

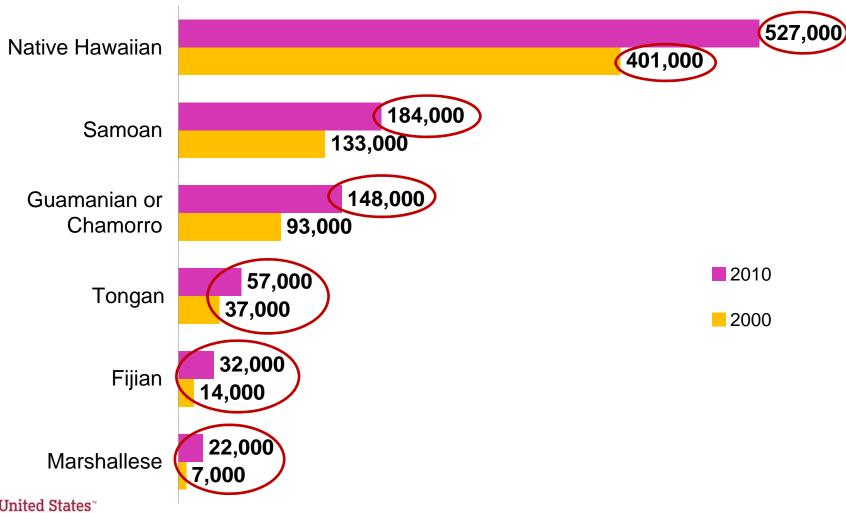


Note: NHPI refers to Native Hawaiian and Other Pacific Islander.

DETAILED NATIVE HAWAIIAN AND OTHER PACIFIC ISLANDER GROUPS



Largest Detailed NHPI Groups: 2000 and 2010



Note: NHPI refers to Native Hawaiian and Other Pacific Islander.

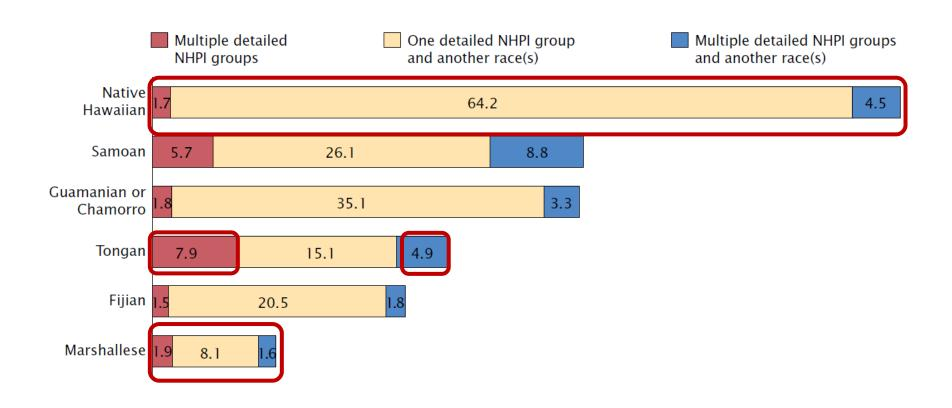
Change in Share of Largest Detailed NHPI Groups: 2000 to 2010

Detailed Group	2000	2010	Change
Native Hawaiian	45.9	43.0	-2.9
Guamanian or Chamorro	10.6	12.1	1.5
Fijian	1.6	2.6	1.1
Marshallese	0.8	1.8	1.1
Tongan	4.2	4.7	0.5
Samoan	15.2	15.1	-0.2



Note: NHPI refers to Native Hawaiian and Other Pacific Islander. Percents are based on the NHPI alone-or-in-any-combination population. Change is based on unrounded calculations. Sources: Census 2000 and 2010 Census

Percentage of Largest Detailed NHPI Groups by Number of Groups and Races: 2010



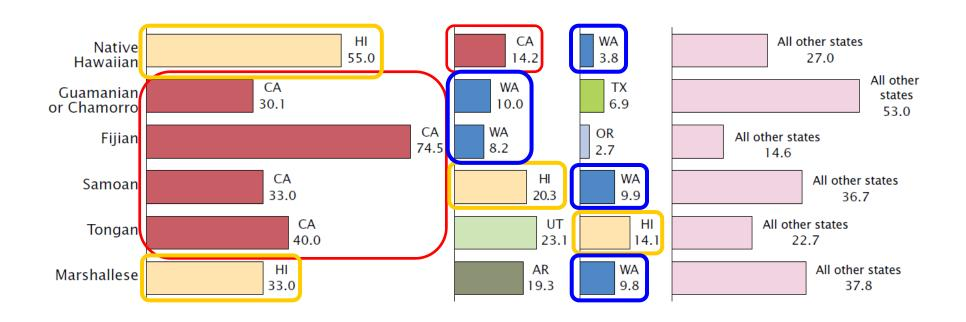


Note: Percentages are based on the alone-or-in-any-combination population for each group.

NHPI refers to Native Hawaiian and Other Pacific Islander.

Source: 2010 Census

Percentage Distribution of Largest Detailed NHPI Groups by State: 2010





Note: NHPI refers to Native Hawaiian and Other Pacific Islander.

Source: 2010 Census

Detailed NHPI Groups

(Top 3 states with the largest proportions of selected detailed NHPI groups in the United States)

Largest Concentrations

First Largest

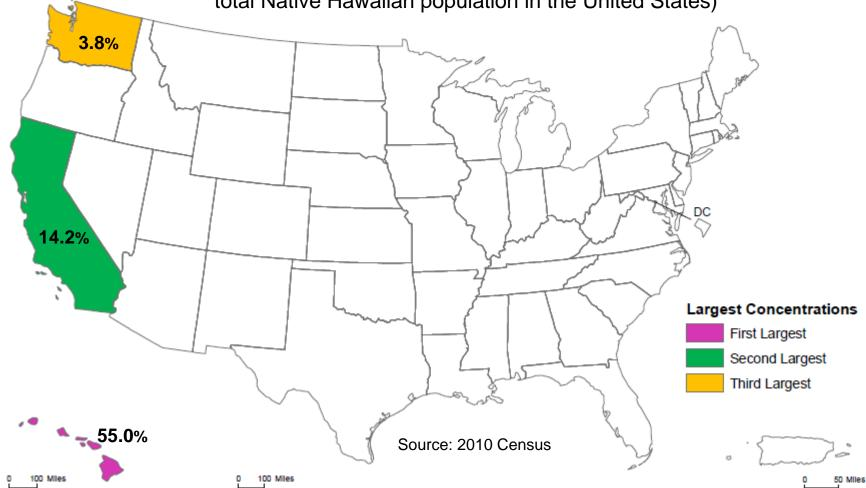
Second Largest

Third Largest



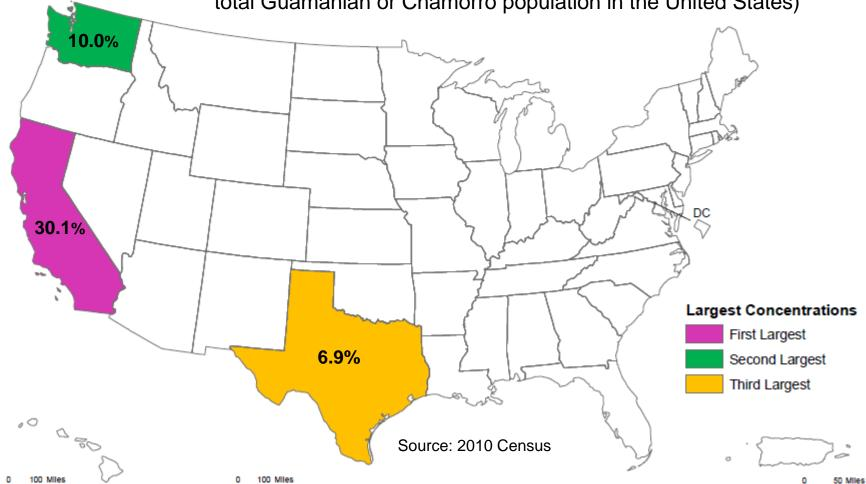


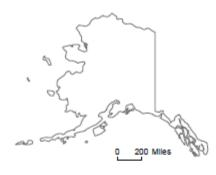
(Reflects the top 3 states with the largest proportions of the total Native Hawaiian population in the United States)





(Reflects the top 3 states with the largest proportions of the total Guamanian or Chamorro population in the United States)

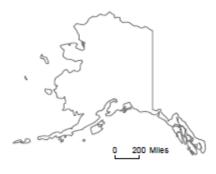




Fijian Population

(Reflects the top 3 states with the largest proportions of the total Fijian population in the United States)





Samoan Population

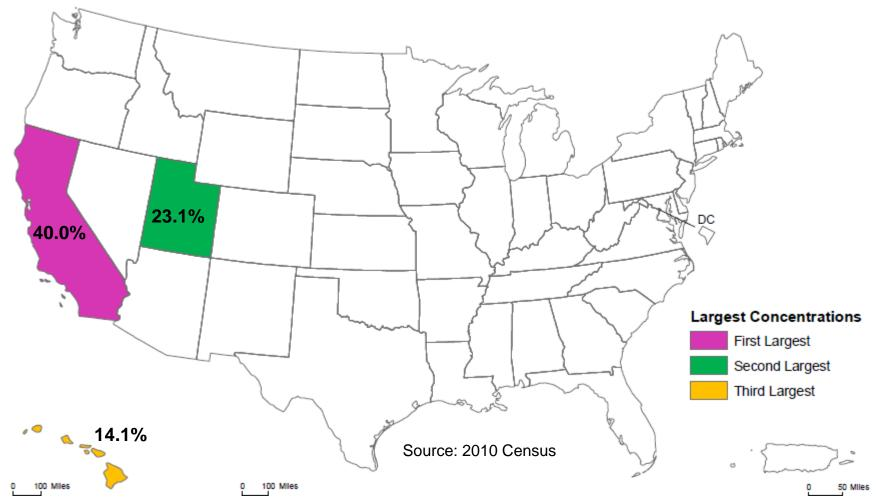
(Reflects the top 3 states with the largest proportions of the total Samoan population in the United States)





Tongan Population

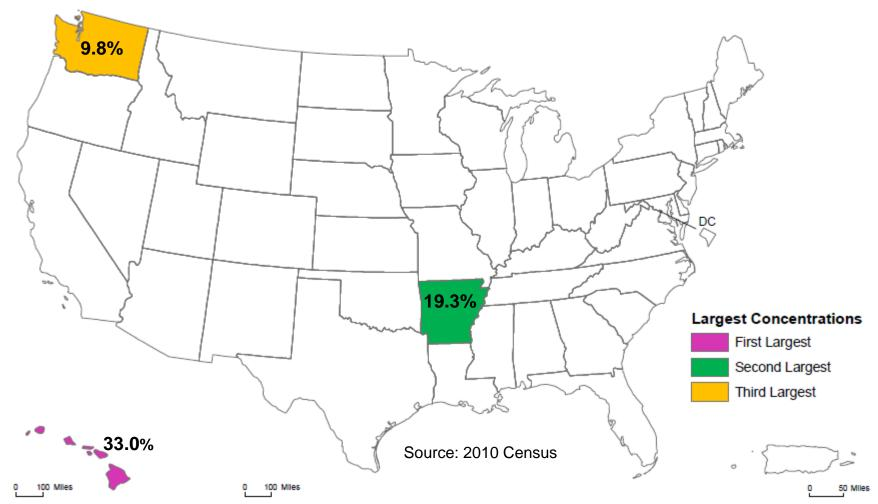
(Reflects the top 3 states with the largest proportions of the total Tongan population in the United States)





Marshallese Population

(Reflects the top 3 states with the largest proportions of the total Marshallese population in the United States)



Summary

- Native Hawaiians and Other Pacific Islanders were second fastest growing race group.
- Majority of the NHPI population reported multiple races (56 percent).
- Largest multiple-race NHPI combinations were:
 - NHPI and White;
 - NHPI and Asian;
 - NHPI and White and Asian.
- NHPI population grew most in West and fastest in South.




Summary (continued)

- Native Hawaiian was largest detailed NHPI group, followed by Samoan and Guamanian or Chamorro.
- Native Hawaiians had highest proportion reporting multiple detailed NHPI groups and/or another race.
- Tongans had highest proportion reporting multiple detailed NHPI groups and no other race.
- Marshallese had highest proportion reporting one detailed NHPI group and no other race.
- Detailed NHPI groups varied in geographic diversity.



The Native Hawaiian and Other Pacific Islander Population: 2010

<www.census.gov/prod/cen2010/briefs/c2010br-12.pdf>





Online Press Kit

http://2010.census.gov/news/press-kits/briefs/briefs.html

2010 Census Briefs



Native Hawaiian and Other Pacific Islander: 2010

Media Advisory | News Release | Brief [PDF]

Webinar: Wednesday, May 8 at 2 p.m. Access Information

Audio conference — access information

Toll free number: 888-603-9748 Participant passcode: NHOPI

Note: Stay on the line until operator asks for the passcode. Do not key in passcode.

Online presentation — access information Please login early, as some setup is required.

URL: https://www.mymeetings.com/nc/join/

Conference number: PW5343213 Audience passcode: NHOPI

Participants can join the event directly at: https://www.mymeetings.com/nc/join.php?i=PW5343213&p=NHOPI&t=c

Presentation slides (Coming May 8 at 2 p.m.)

Speakers:

Nicholas Jones, chief, Racial Statistics Branch, Population Division, U.S. Census Bureau Lindsay Hixson, statistician, Racial Statistics Branch, Population Division, U.S. Census Bureau



Ustream Event

Thursday, May 17 at 4:30pm EDT

(1:30pm PDT; 10:30am in Hawaii)

Join us on Facebook or Ustream:

https://www.facebook.com/uscensusbureau

http://www.ustream.tv/channel/us-census-bureau



For Further Information

Media Public Information Office

301-763-3030

pio@census.gov

General Public Customer Services Center

1-800-923-8282 or

301-763-INFO (4636)

Press Kit

http://2010.census.gov/news/press-kits/briefs/briefs.html



Upcoming Releasesand Events

Foreign-Born Population: 2010 (May 10)

